

# Approach for the regulatory treatment of the UDAY debt takeover

Prateek Aggarwal, Tarun Mehta, Chanmeet Singh Syal, and Vaibhav Pratap Singh



## Contents

Abo	out the study	3
Hig	hlights	5
1.	UDAY: Ujwal Discom Assurance Yojana	7
2.	Motivation and data for the study	10
3.	Approach for the regulatory treatment of the UDAY debt takeover	18
4.	Impact under different approaches	19
5.	Recommendations, ways forward, and limitations	29
Ref	erences	33



### **About the study**

#### Who should read this study and why?

This issue brief reviews and analyses the impact of the regulatory treatment of the *Ujwal Discom Assurance Yojana* (UDAY) debt takeover on discoms and consumers under two approaches:



#### **Approach A**

Regulatory treatment by state electricity regulatory commissions (SERCs)



#### **Approach B**

Regulatory treatment based on financial principles

The issue brief provides insights for the Ministry of Power (MoP), Forum of Regulators (FoR), Appellate Tribunal for Electricity (APTEL), distribution companies (discoms), state electricity regulatory commissions (SERCs), state governments, and sectoral experts.

#### This study covers the following aspects

- 1 Background on the UDAY scheme
  - The motivation, structure, and objectives of UDAY
  - The extent of debt taken over under UDAY

2 Comparative impact of the regulatory treatments of the UDAY debt takeover on discoms and consumers under Approaches A and B



## 15 states: study coverage





### Key highlights of the study

01

#### **Huge discoms debts**

Discoms from 16 states participated in the UDAY scheme for their financial turnaround and operational efficiency improvement<sup>1</sup>. As of 30 September 2015 (the launch date for the UDAY scheme), the total debt of the discoms of 15 states stood at INR 3.7 lakh crore, i.e., ~93% of the total debt of discoms in India<sup>2</sup>.

02

#### **UDAY** scheme

Under the UDAY scheme, state governments were to take on over INR 2.3 lakh crore of discoms' debt (~75% of the INR 3.7 lakh crore debt).

03

#### SERC's approach

State electricity regulatory commissions (SERCs), using certain assumptions and available data, adjusted the UDAY debt takeover against the revenue gap (RG) or regulatory asset (RA) in tariffs and true-up orders (Approach A). This adjustment will impact discoms' future revenue recovery as captured by the RG or RA.

04

#### **Disproportional impact**

Our review suggests a disproportionate distribution of the benefits of the UDAY scheme to consumers (in Uttar Pradesh, Madhya Pradesh, Tamil Nadu, and Jharkhand) and discoms (in Rajasthan) in **Approach A**<sup>3</sup>.



<sup>2.</sup> Authors' analysis based on the UDAY MoU for the 15 states that are covered in the study. Jammu & Kashmir has been excluded from our study due to a lack of data in the public domain.



<sup>3.</sup> Authors' analysis based on the five states with reliable data.

### Key highlights of the study

#### **Discom benefits**

The **Approach B**-based regulatory treatment (rooted in financial principles) could result in an improvement in discoms' financial position cumulatively by INR 58,276 crore in Uttar Pradesh, Madhya Pradesh, Tamil Nadu, and Jharkhand.<sup>3</sup> This, in turn, would also reduce discoms' dues to generation companies.

#### **Consumer benefits**

Approach B-based regulatory treatment in Rajasthan can provide relief of INR 26,886 crore to electricity consumers in the form of reduction in unfunded revenue gap.

#### **Pending debt conversion**

State governments in seven states (Andhra Pradesh, Himachal Pradesh. Telangana, Madhya Pradesh, Uttar Pradesh, Tamil Nadu, and Jharkhand) need to convert their discoms' cumulative debt worth INR 47,672 crore into grants/equity.

#### Recommendation

We propose that the Ministry of Power (MoP), as a signatory to the UDAY Memorandum of Understanding (MoU), should share a guidance note with state governments, discoms, and SERCs to revisit their existing approaches (Approach A).



<sup>1.</sup> Overall, 32 states participated in the UDAY scheme. While 16 states participated to improve discoms' financial and operational efficiency, the other 16 states participated to improve operational efficiency only.

<sup>2.</sup> Authors' analysis based on the UDAY MoU for the 15 states that are covered in the study. Jammu & Kashmir has been excluded from our study due to a lack of data in the public domain.

<sup>3.</sup> Authors' analysis based on the five states with reliable data.



## Background: Need for *Ujjwal Discom Assurance Yojana* (UDAY)

In November 2015, the Government of India (GoI) announced the UDAY scheme for discoms' financial turnaround and operational improvement with the following major features.

## Financial turnaround

- A total of 75 per cent of discom debt is to be taken over by state governments and converted into grants and/or equity. The remaining 25 per cent is to be issued by discoms as bonds.
- The future losses of discoms are to be gradually taken over by state governments.

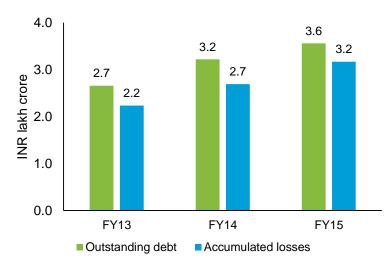
## Operational efficiency targets

- Target aggregate technical and commercial (AT & C) loss reduction to 15 per cent and reduce the average cost of supply (ACS)—average revenue recovered (ARR) gap to zero
- Targets for energy auditing, metering, collection, etc.

## Reduction in generation cost

- Coal supply and linkage rationalisation
- Enabling competitive power purchase

Figure 1: The cumulative debt of discoms rose from INR 2.7 lakh crore to INR 3.6 lakh crore in the pre-UDAY period (FY 13–FY 15)<sup>1,2</sup>



Source: Authors' analysis from PFC reports

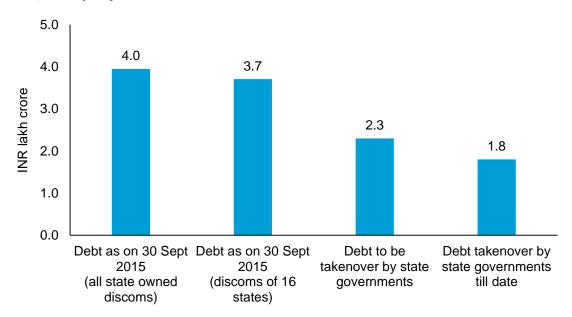
Note 1: Jammu & Kashmir has been excluded from our analysis due to a lack of data in the public domain.

Note 2: Outstanding debt for FY 15 is as of March 2015 and FY 15 means financial year 2014-15

### **Progress so far**

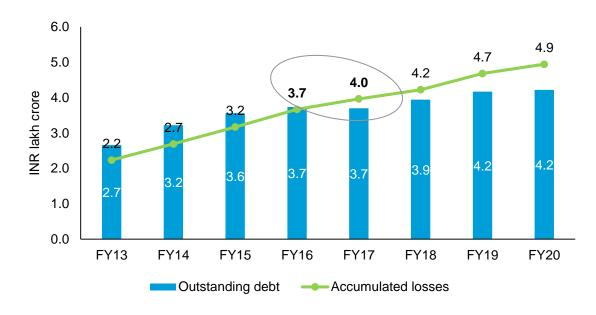
The state takeover of 75 per cent of discom debt was aimed at improving the discoms' balance sheet position by reducing the interest cost burden. This would have increased the fiscal space for infrastructure investments and improved revenue realisation.

Figure 2: As per the UDAY MoU, state governments were to take over discoms' outstanding debt worth INR 2.3 lakh crore through grants and/or equity infusion



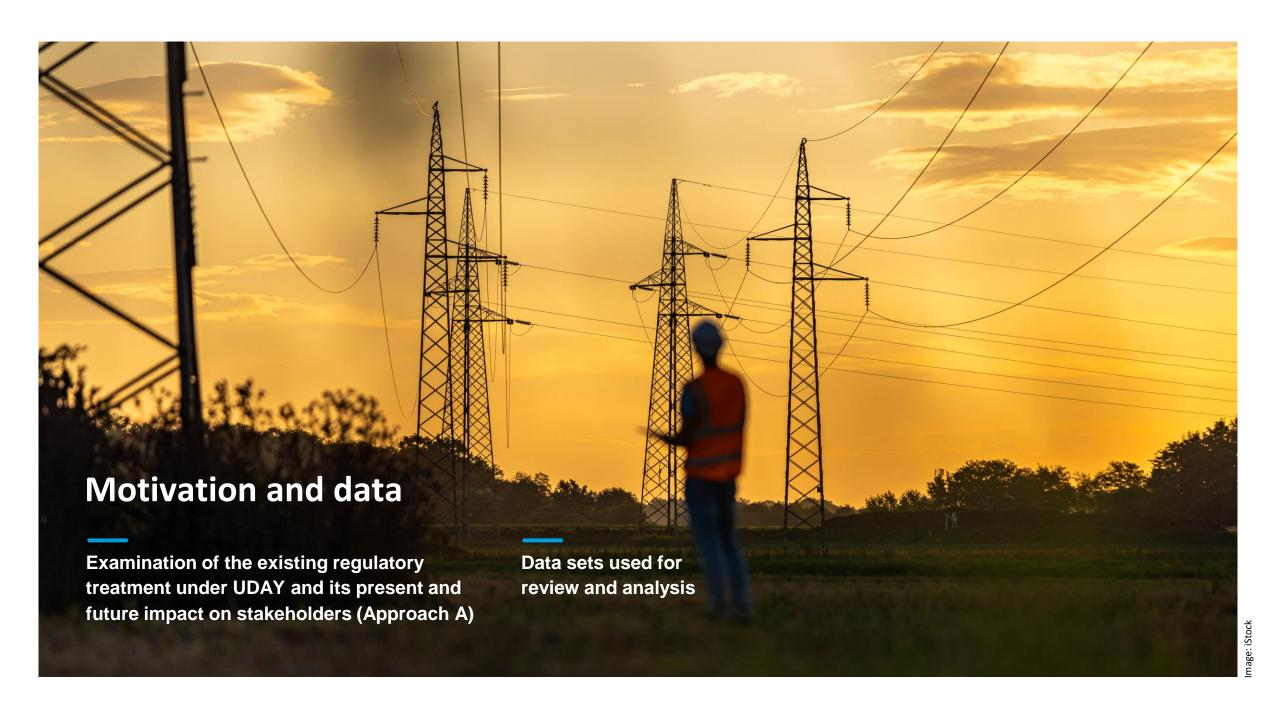
Source: Authors' analysis from PFC reports, the UDAY MoU, and the audited balance sheets of discoms.

Figure 3: Improvements in outstanding debt and accumulated loss additions began to taper off after FY 17



Source: Authors' analysis from various power finance corporation (PFC) reports . Note: The same holds for eroding net worth (not shown in the graph) due to rising accumulated losses.





## **Motivation for the study**



After a brief reduction in discoms' rising outstanding debt and pace of accumulating losses, the improvements have reversed post-FY 17.



The UDAY MoU did not envision SERCs as a stakeholder. Consequently, each SERC acted based on certain assumptions, the available data, and particular treatment methodologies.



The UDAY scheme aimed to financially turn around discoms. The varied approaches adopted for regulatory treatment by various SERCs led to a deviation from financial principles, which is reflected in the disproportionate sharing of benefits among consumers and discoms in the regulatory accounts. The impact of such treatment persists in the system.



No study so far has analysed the regulatory treatment of the UDAY debt takeover and its impact on discom finances and consumers.



A few discoms, such as those in Uttar Pradesh and Madhya Pradesh, have filed appeals with APTEL for a review of SERCs' regulatory treatments under UDAY.

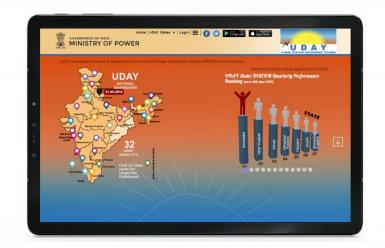


Under UDAY, state governments are to take over the future losses of discoms in a graded manner until FY 22. Consistent regulatory treatment of these takeovers is required, backed by financial principles, to equitably distribute the benefits of the UDAY scheme.



## Data for the study

For the study, we have collected data from the UDAY MoU, UDAY portal, CAG audit reports, SERCs' tariff and true-up orders, power finance corporation (PFC) and discoms' audited accounts.













### Primer on discom accounts - key terminologies

#### Audited vis a vis regulatory accounting

Discoms incur a variety of expenses over the business cycle, such as power purchases (75–80 per cent of the total expense), operation and maintenance (10–12 per cent), interest costs and depreciation (5–6 per cent), and others.

There is usually a difference between the discoms' actual expenses, covered in the audited accounts, and the expenses allowed by the SERC (known as regulatory accounts) as per the norms/state regulations. The difference is not passed onto consumers and forms the discoms' **operating losses**.

**Table 1** represents the interplay between actual and allowed for the state of Madhya Pradesh.

Table 1: Variation between 'actual' and 'allowed' expenses and revenues for a discom

ΛII	amounts	in	INID	croro
	amounts	ın	IINIK	crore

	Particulars	Claimed by discoms (Actual)	Allowed – by SERC (Normative)
	Power purchase (including transmission charges)	25,587	24,294
S	Net operation and maintenance expenses	3,306	2,862
SE	Depreciation charges	814	363
Z W	Interest and financing charges on project loans	348	411
×	Interest on working capital loans	204	78
ш	Other Expenses <sup>1</sup>	1,478	824
	Total expenses (A)	31,737	28,832
ш	Tariff income	19,063	18,536
INCOM	Non-tariff and other income (excluding delayed payment surcharge)	615	1,336
	Subsidies	6,736	6,736
	Total income (B)	26,414	26,608
	Revenue gap (C=A-B)	5,323	2,224

Note 1: Other expenses include interest on consumer security deposits, return on equity, bad and doubtful debts, etc.

Note 2: The highlighted cells indicate items causing a major difference between actual and allowed.

Operating losses are a result of discom inefficiencies on the technical and commercial front as well as regulatory norms. These losses accumulate over time and adversely affect discoms' net worth.

### Primer on discom accounts - key terminologies

Accumulated losses represent the difference between discoms' expenses and income over time as per the audited balance sheets. Rising accumulated losses indicate unviable operations, and such losses adversely impact the net worth of the discom. They also create cash-flow issues for discoms, leading to frequent delays in payments to generators. The net expenses disallowed by SERC in Table 2 (see 'e') is a subset of losses incurred over a year.

Revenue gap (RG) or regulatory assets (RA) are the costs incurred by discoms' and allowed by SERCs for recovery through future tariffs. These are part of the accumulated losses of discoms. Rising RG or RA also creates cash-flow issues and results in a stretched working capital cycle. Table 2 depicts the interplay of the revenue gap and accumulated losses. The admitted revenue gap in Table 2 (see 'd') represents RG or RA for a year.

**Outstanding debt** includes loans to fund project costs, meet working capital needs, and service legitimate losses allowed by the commission (RG or RA). Discoms' also take loans to service losses disallowed by the commission.

Table 2: The complex interplay between discoms' allowed and disallowed expenses

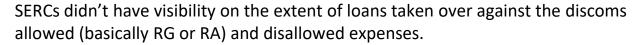
Particulars	ID	Amount (in INR crore)
Total expenses claimed by discoms	a	31,737
Expenses allowed by SERC	b	28,832
Revenue recovered as per SERC	c=i+ii+iii	26,608
Allowed recovery through tariff income	i	18,536
Non tariff and other incomes	ii	1336
Subsidy from government of MP	iii	6,736
Admitted revenue gap	d=b-c	2,224
Net expenses disallowed by SERC	e=a-b	2,905

Source: Authors' compilation from MPERC (2021a)



## Data unavailability and implications for the existing UDAY regulatory treatment (Approach A)

Under the UDAY scheme, 75 per cent of the discom's debt (as on 30 September 2015) is to be converted into grant (revenue and capital) and equity by the state governments



In the absence of complete data, clear directions under UDAY, and mounting revenue gap or regulatory asset (RG or RA), SERCs based on certain assumptions adjusted (either fully or partially) debt takeover under UDAY against RG or RA.

This resulted in disproportionate distribution of benefits amongst consumers and discoms.



Our review of regulatory treatments by different SERCs suggest that SERCs did not take into consideration the actual break-up of grant and equity.





## Financial principles for the regulatory treatment of the UDAY debt takeover (Approach B)

The debt taken over by state governments under the UDAY scheme was converted into grants and equity. In the absence of details on the takeover/conversion of loans against RG or RA, SERCs can adopt the following widely accepted financial principles to adjust the grants and equity provided under the UDAY scheme:

## Equity cannot be adjusted against RG or RA

Equity represents shareholders' contribution to the business. Against equity investments, shareholders earn returns on equity (RoE) and absorb any losses after payments are made to operational and financial creditors. Equity, as per accounting norms, cannot be adjusted against future revenue recovery as captured under RG or RA. Alternatively, equity infusion under UDAY could allow for an improvement in the accumulated negative net worth. This can improve discoms' payment cycles and allow for timely payments to generators.

## Grants under the UDAY scheme can be adjusted against RG or RA but with some differentiation

**Revenue grants** are equivalent to the revenue subsidies provided by the state government. To avoid double recovery from consumers, they should be deducted from RG or RA. The benefits could be directly passed on to consumers in the form of lower tariffs in the subsequent years.

**Capital grants** support the capital expenses undertaken by discoms. These grants can be deducted against the chargeable gross fixed assets (GFA) of discoms. This will lower depreciation and interest costs in the average revenue recovered from consumers.

## Debt pending takeover under UDAY, or taken over but not yet converted into grants/ equity, cannot be adjusted against RG or RA

The remaining debt needs to be first converted to grants or equity, as per the UDAY MoU. Once the grant/equity is received by the discom, it should be adjusted against RG or RA as per financial principles.



## Approaching the regulatory treatment based on financial principles (Approach B)

Following Approach B, the UDAY scheme benefits can be equitably distributed among discoms and consumers.

Figure 4: Undertaking regulatory adjustment based on widely accepted accounting practices



#### **Equity**

No adjustment against Revenue gap (RG) or regulatory asset (RA).Return on equity to be provided as per norms



#### **Revenue grant**

To be fully adjusted to the extent of RG or RA



## 7

#### **Loans pending conversion**

To be adjusted post conversion into grant and/or equity



To be adjusted against gross fixed asset (GFA)







### Madhya Pradesh: Background

Table 3: Data for the UDAY debt takeover and its break-up is not consistent across sources

All amounts in INR crore

Particulars <sup>1</sup>	Per UDAY MoU	Per true-up order	Per audited balance sheet <sup>2</sup>	Per the CAG audit report
Total debt to be taken over	26,055	26,055	26,055	26,055
Revenue grants	10 407	E 122	5,744	4.622
Capital grants	18,487	5,122	170	4,622
Equity	7568	7,568	6,809	7,568
Pending loan takeover/ conversion	-	13,365	13,332	13,865

There is no clarity about who will bear interest cost of the loans pending takeover: discoms, consumers or the state government





#### MP govt's take on the pending loan takeover (as submitted to the CAG)

"Government stated (December 2019 and March 2021) that certain parameters were stipulated in the MoU to make DISCOMs eligible for transfer of amount and the DISCOMs could not fulfill the parameters as envisaged. Further, keeping in view other priorities (like debt waiver to farmers, decrease in electricity charges, paying suitable price for crops to farmers, etc.) and requirements to comply with various financial and fiscal targets set under FRBM Act, no amount was transferred to DISCOMs as per MoU under UDAY."

Source: CAG (2021)



## Criteria for debt takeover as per UDAY MOU

"In the order of Non-capex GoMP debt, followed by other debts with highest cost"

**Source:** Ministry of Power, Government of Madhya Pradesh, and MPPMCL (2016)



### Madhya Pradesh: Regulatory treatment based on Approach A

Table 5: [Approach A] MPERC has adjusted INR 13,610 crore against the revenue gap in view of debt takeover under UDAY

Parameters	ID	Amount (INR crore)	Approach A treatment
Revenue gap till FY 2015	a	13,610	
Revenue gap between FY 2016 - FY 2020	b	2,940	
Revenue gap till FY 2020	c=a+b	16,550	
Debt to be takeover under UDAY	d	26,055	MPERC adjusted the UDAY debt
Debt takeover as grant/equity under UDAY	e	12,690	takeover provided as grant/equity (see - 'i'). The revenue gap till FY
Debt remaining as loans owed to MP state government	f=d-e	13,365	2015 (INR 13,610 crore) gets completely net off against the UDAY debt takeover.
UDAY grant against future year losses for FY 2018	g	253	
UDAY grant against future year losses for FY 2019	h	730	
UDAY grant adjusted against revenue gap till FY 2020	i=e+g+h	13,610	
Revenue gap till FY 2020 (after UDAY debt take-over adjustment)	j=c-i	2,940	

Source: Authors' analysis from MPERC (2021a; 2021b; 2021c), MPEZ (2020; 2021) and MPPKVVCL (n.d., 2018; 2019a; 2019b; 2020)).

Note 1: MPERC: Madhya Pradesh Electricity Regulatory Commission.



## Madhya Pradesh: Regulatory treatment based on Approach B

Table 5: [Approach B] Following financial principles, we suggest an adjustment of INR 5,744 crore against the revenue gap

Parameters	iD	Amount (INR crore)	Approach B treatment
Revenue gap till FY 2015	a	13,610	
Revenue gap between FY 2016 and FY 2020	b	2,940	
Revenue gap till FY 2020	c=a+b	16,550	Under Approach B treatment, only
Debt to be takeover under UDAY	d	26,055	revenue grants (see 'i') have been adjusted against the revenue gap till FY 2020 (see 'c'). The UDAY grant against future year losses for FY 2018 and FY 2019 of INR 983 crore will not be used for adjustment against the revenue gap till FY 2015.
Portion of "UDAY debt takeover" provided as a revenue grant	е	5,744	
Portion of "UDAY debt takeover" provided as a capital grant	f	170	
Portion of "UDAY debt takeover" provided as equity	g	6,810	
Debt remaining as loans owed to MP state government	h=d-e-f-g	13,331	
UDAY grant adjusted against revenue gap till FY 2020	i=e	5,744	
Revenue gap till FY 2020 (after UDAY debt takeover adjustment)	j=c-i	10,807	

Source: Authors' analysis from MPERC (2021a; 2021b; 2021c), MPEZ (2020; 2021) and MPPKVVCL (n.d., 2018; 2019a; 2019b; 2020).

Note 1: "Revenue gap till FY 2015" is as admitted by the commission in true-ups of FY 2008–09 to FY 2014–15, prior to the start of UDAY, and is allowed recovery through tariff orders issued after the loan is taken over in FY 2015–16 to FY 2021–22.

Note 2: "Revenue gap till FY 2020" consists of the cumulative true-up revenue gap of FY 2015–FY 2018 (INR 13,414 crore), FY 2019 (INR 438 crore), and FY 2020 (INR 2,698 crore). MPERC has considered the impact of the UDAY debt takeover for these three revenue gaps separately. However, for simplicity, we have aggregated the revenue gap in our computation.



## Rajasthan: Background

Table 6: Audited accounts provide a break-up of the grants against the UDAY debt takeover

All amounts in INR crore

Particulars	Per UDAY MoU	Per true-up orders <sup>1</sup>	Per audited balance sheets	Per CAG audit reports
Total debt to be taken over	62,422	62,422	62,422	62,422
Revenue grant			42,726	
Capital grant	Not specified	41,501	4,090	46,816
Equity			,	
		11,700	15,606	15,606
Pending loan takeover/conversion	-	9,221	-	-



#### Criteria for debt takeover as per UDAY MoU

"In the order of debt already due, followed by debts with highest cost"

The UDAY MoU provides lender name, RoI, the nature of the loan, repayment start year, residual debts, and the outstanding loan amount.



## Rajasthan: Regulatory treatment based on Approach A

Table 7: [Approach A] RERC has adjusted INR 15,840 crore against the unfunded revenue gap in view of debt takeover under UDAY

Parameters	ID	Amount (INR crore)	Approach A treatment
RERC-approved unfunded revenue gap till FY 2016	а	51,867	RERC adjusted the UDAY debt takeover under ID c against the revenue gap till FY 2016 (see 'a').
Debt to be takeover under UDAY	b	62,422	The RERC has adjusted the UDAY debt takeover only to the extent of INR 15,840 crore (and not the entire UDAY debt takeover of INR 62,422
UDAY debt takeover adjusted against revenue gap	С	15,840	crore) against the revenue gap, but the reasoning for such a treatment could not be found. Based on this,
Revenue gap (after UDAY debt takeover adjustment)	d=b-c	36,027	discoms' unfunded revenue gap was reduced from INR 51,867 crore to INR 36,027 crore.



### Rajasthan: Regulatory treatment based on Approach B

Table 8: [Approach B] Following financial principles, we suggest an adjustment of INR 42,726 crore against the unfunded revenue gap

Parameters	ID	Amount (INR crore)	Approach A treatment
Commission-approved unfunded revenue gap till FY 2016	а	51,867	
Debt to be taken over under UDAY	b	62,422	Under Approach B treatment, only
Portion of "UDAY debt takeover" provided as a revenue grant	С	42,726	revenue grants (see 'f') have been adjusted against the revenue gap ti
Portion of "UDAY debt takeover" provided as a capital grant	d	4,090	FY 2016 (see 'a'). Based on this, the discoms' unfunded revenue gap has
Portion of "UDAY debt takeover" provided as equity	е	15,606	reduced from INR 51,867 crore to INR 9,141 crore.
UDAY grant to be adjusted against revenue gap	f = c	42,726	
Revenue gap (after UDAY debt takeover adjustment)	g=a-f	9,141	



## Summary: States that should revisit the regulatory adjustment based on Approach B

The Approach B methodology strengthens discoms' balance sheets and further helps augment their investments under the *Reformed Distribution Sector* (RDS) scheme. For detailed state-wise computation, see the accompanying excel sheet.

**Table 9: Summary of treatment of revenue grants** 

All amounts in INR crore

State	RG or RA as per Approach A (1)	RG or RA as per Approach B (2)	Change in discoms' financial position (3 = 2-1)
Rajasthan (RJ)	36,027	9,141	(26,886)
Madhya Pradesh (MP)	2,940	10,807	7,867
Uttar Pradesh (UP)	(13,337)	17,247	30,584
Tamil Nadu (TN)	8,069	21,758	13,689
Jharkhand (JH)	(180)	5,956	6,136

Source: Authors' analysis

For the states of MP, UP, TN, and JH, INR 55,768 crore (see column 2 in Table 9) will have to be recovered from consumers via regulatory assets/surcharges, tariff hikes, and pending loan conversion from state governments to grants and/or equity.

For Rajasthan, the consumers will benefit, and INR 26,886 crore will be reduced from the unfunded revenue gap. This will also result in a reduced interest cost burden on the unfunded revenue gap.

**Table 10:** Treatment of capital grant

All amounts in INR crore

State	Amount
RJ	4,090
MP	170
UP	7,321
TN	0
JH	0

Source: Authors' analysis

Note: Amounts are subject to change based on the pending loan conversion

Capital grants for the respective states can be deducted against the chargeable gross fixed assets (GFA) of the discoms. This will result in a lowering of depreciation and interest costs and ultimately of tariffs for consumers.

**Table 11:** Treatment of equity

All amounts in INR crore

State	Amount
RJ	15,606
MP	6,810
UP	9,783
TN	0
JH	0

Source: Authors' Analysis.

Note: Amounts subject to change based on the pending loan conversion

The return on equity must be provided by SERCs to the discoms up to normative levels.



## Summary: States requiring closer examination, consultations and more data (except Chhattisgarh)

Table 12: Summary of debt takeover and regulatory treatment by SERCs

All amounts in INR crore

State / Parameter	Debt conversion				SERC's UDAY debt takeover treatment	Remarks
	Equity	Capital grants	Revenue grants	Loan takeover/ conversion pending		
Andhra Pradesh	-	8,256	-	636	SERC has not undertaken any treatment	Capital grants treatment has to be done as per Approach B. This will result in reduced tariffs for consumers.
Chhattisgarh	-	870	-	-	SERC has undertaken treatment against capital grants	SERC's treatment is as per Approach B. The benefits have been passed on to consumers in the form of reduced tariffs.
Maharashtra	-	-	4,960	-	SERC has not undertaken any treatment	Revenue grants treatment has to be done as per Approach B. This will result in reduced tariffs for consumers.
Bihar	-	2,332	-	-	The UDAY debt takeover was used to pay off (1) power purchase liabilities (PPL) and (2) REC project loans. SERC did not do any treatment for (1), whereas treatment for (2) is not clear.	Incomplete data to draw a conclusion



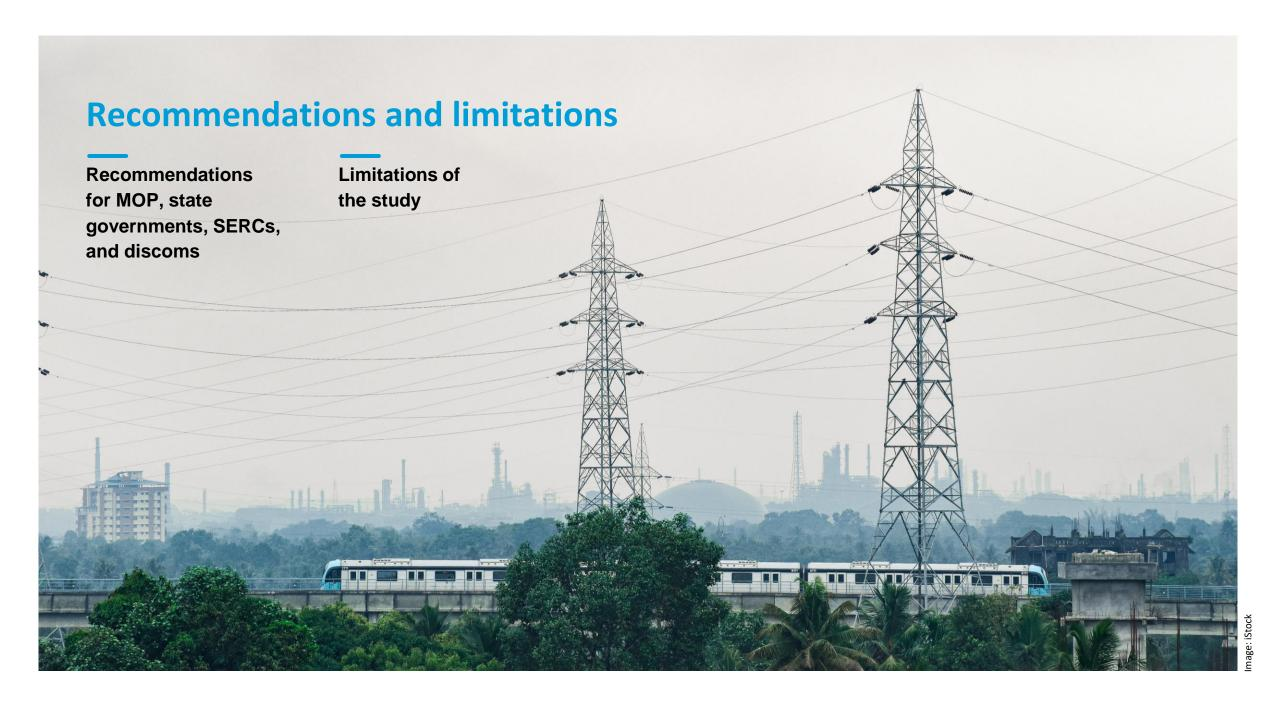
## Summary: States requiring closer examination, consultations and more data (except Chhattisgarh)

Table 12: Summary of debt takeover and regulatory treatment by SERCs

All amounts in INR crore

State /	Debt conversion				SERC's UDAY debt takeover treatment	Remarks
Parameter	Equity	Capital grants	Revenue grants	Loan takeover/ conversion pending		
Assam	283		849	-	SERC deducted the grant against the regulatory loan bucket; the treatment was not clear	Approach B cannot be applied due to the unavailability of a break-up of debt into capital and revenue grants
Haryana	25,950	-	-	-	SERC has not undertaken any treatment	The state converted the entire debt takeover into equity, which is not in line with the provisions of the UDAY MoU
Himachal Pradesh	-	-	-	2890	SERC has not undertaken any treatment	Approach B cannot be applied due to the unavailability of a break-up of debt into capital and revenue grants
Punjab	15,628	-	-	-	SERC deducted the capital grant against the regulatory loan bucket	The state converted the entire debt takeover into equity, which is not in line with the provisions of the UDAY MoU
Meghalaya	31		94	-	SERC has not undertaken any treatment	Approach B cannot be applied due to the unavailability of a break-up of debt in capital and revenue grants
Telangana	7,723	-	-	1,206	SERC adjusted the UDAY debt takeover savings in the form of a reduction in depreciation and interest costs. The computation of the same was not clear.	The state converted the entire debt takeover into equity, which is not in line with the provisions of the UDAY MOU





#### Recommendations

The Ministry of Power (MoP), as a signatory to the UDAY MoU, should consider sharing a guidance note with state governments, discoms, and state electricity regulatory commissions (SERCs) to effect the pending takeover of debt and revisit the regulatory treatment of the UDAY debt takeover.

SERCs should consider adopting Approach B for the regulatory treatment of the UDAY debt takeover and equitable distribution of benefits among discoms and consumers. This will require discoms, state govt. and SERCs to work together for the timely recovery of accumulated RG or RA via refinancing of regulatory asset, regulatory surcharges and tariff hikes.

The Forum of Regulators should be used as a common platform to decide on such matters that need continuous national and state-level dialogue. Other issues with financial implications such as the pass-through of smart metering costs and tariff rationalisation need to be taken up.



The state governments in the seven states of

Uttar Pradesh, Tamil Nadu, Madhya Pradesh,

Telangana, Andhra Pradesh, Jharkhand, and

INR 47,672 crore into grants and/or equity.

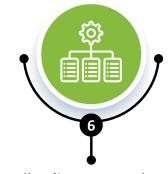
Himachal Pradesh should convert debt worth







All stakeholders (the MOP, state governments, discoms, and SERCs) should work in close coordination during the designing and implementation of various such financial schemes.



Finally, **discoms** need to invest in data-management practices to improve the quality of financial and operational data.



The analysis has been done at the aggregate/state level.
However, as SERCs adopt
Approach B, treatment would have to be done separately for each discom.

Limitations of the study

Under UDAY, states
took over the
outstanding debt of
discoms in a staggered
manner. Approach B did
not account for the
carrying cost.

The impact of capital grant adjustment on consumer tariffs has not been shown in our analysis. SERCs will have to adjust these in true-up and tariff orders.



## **Acronyms**

ACS	Average Cost of Supply
APTEL	Appellate Tribunal for Electricity
ARR	Average Revenue Recovered
AT & C	Aggregate Technical and Commercial
CAG	Comptroller and Auditor General of India
Discoms	Distribution Companies
FoR	Forum of Regulators
FY	Financial Year
GFA	Gross Fixed Assets
Gol	Government of India
INR	Indian rupee
J&K	Jammu and Kashmir
JH	Jharkhand
MoP	Ministry of Power

MoU	Memorandum of Understanding
MP	Madhya Pradesh
MPERC	Madhya Pradesh Electricity Regulatory Commission
RA	Regulatory asset
RDSS	Revamped Distribution Sector Scheme
RERC	Rajasthan Electricity Regulatory Commission
RG	Revenue Gap
RJ	Rajasthan
RoE	Return on Equity
SERC	State Electricity Regulatory Commission
TN	Tamil Nadu
UDAY	Ujwal Discom Assurance Yojana
UP	Uttar Pradesh



#### References

AVVNL (Ajmer Vidyut Vitran Nigam Ltd). 2016. Annual Report for AVVNL for FY16.

AVVNL. 2017. Annual Report for AVVNL for FY17.

AVVNL. 2018. Annual Report for AVVNL for FY18.

AVVNL. 2019. Annual Report for AVVNL for FY19.

AVVNL. 2020. Annual Report for AVVNL for FY20.

Comptroller and Auditor General of India (CAG). 2020. Report of the Comptroller and Auditor General of India on Public Sector Undertakings for Rajasthan for the Year Ended 31 March 2019 (No. 4).

CAG. 2021. State Finances Audit Report of the Comptroller and Auditor General of India for Madhya Pradesh for the year ended 31 March 2020 (No. 5).

JdVVNL (Jodhpur Vidyut Vitran Nigam Limited). 2016. Annual Report for JdVVNL for FY16.

JdVVNL. 2017. Annual Report for JdVVNL for FY17.

JdVVNL. 2018. Annual Report for JdVVNL for FY18.

JdVVNL. 2019. Annual Report for JdVVNL for FY19.

JdVVNL. 2020. Annual Report for JdVVNL for FY20.

JVVNL (Jaipur Vidyut Vitran Nigam Limited). 2016. Annual Report for JVVNL for FY16.

JVVNL. 2017. Annual Report for JVVNL for FY17.

JVVNL. 2018. Annual Report for JVVNL for FY18.

JVVNL. 2019. Annual Report for JVVNL for FY19.

Ministry of Power, Government of Madhya Pradesh, & MPPMCL (M.P. Power Management Company Limited). 2016. "Tripartite MoU for Achieving Turnaround of Madhya Pradesh."

Ministry of Power, Government of Rajasthan, & AVVNL. 2016. "Tripartite MoU for achieving turnaround of AVVNL."

Ministry of Power, Government of Rajasthan, & JdVVNL. 2016. "Tripartite MoU for achieving turnaround of JdVVNL."

Ministry of Power, Government of Rajasthan, & JVVNL. 2016. "Tripartite MoU for achieving turnaround of JVVNL."

MPERC (Madhya Pradesh Electricity Regulatory Commission). 2021a. Determination of True-up of Aggregate Revenue Requirement (ARR) for FY 2014-15 to FY 2017-18.

MPERC. 2021b. Determination of True-up of Aggregate Revenue Requirement (ARR) for FY 2019.



#### References

MPERC. 2021c. Determination of True-up of Aggregate Revenue Requirement (ARR) for FY 2020.

Madhya Pradesh Poorv Kshetra Vidyut Vitaran Company Ltd (MPEZ) . 2020. Annual Financial Statement for MPEZ for FY20.

MPEZ. 2021. Annual Financial Statement for MPEZ for FY21.

MPPKVVCL (Madhya Pradesh Poorv Kshetra Vidyut Vitaran Company Limited). n.d. Annual Financial Statement for MPMKVVL for FY18.

MPPKVVCL. 2018. Annual Financial Statement for MPPKVVL for FY17.

MPPKVVCL. 2019a. Annual Financial Statement for MPMKVVL for FY19.

MPPKVVCL. 2019b. Annual Financial Statement for MPPKVVL for FY18.

MPPKVVCL. 2020. Annual Financial Statement for MPPKVVL for FY19.

PFC (Power Finance Corp). n.d.-a. Report on Performance of Power Utilities 2013-2014 to 2015-2016.

PFC. n.d.-b. Report on Performance of Power Utilities 2017–2018.

PFC. n.d.-c. Report on Performance of Power Utilities 2018–2019.

PFC. 2021. Report on Performance of Power Utilities 2019–2020.

RERC (Rajasthan Electricity Regulatory Commission). 2018. Determination of true up of JVVNL, AVVNL, and JdVVNL for FY 2016–17.

RERC. 2019. Determination of true up of JVVNL, AVVNL, and JdVVNL for FY 2017–18.

RERC. 2021a. Determination of true up of JVVNL, AVVNL, and JdVVNL for FY 2018–19.

RERC. 2021b. Determination of true up of JVVNL, AVVNL, and JdVVNL for FY 2019–20.

RERC. 2022. Determination of true up of JVVNL, AVVNL, and JdVVNL for FY 2020–21.

Please add full form in brackets here.



#### The Authors



Prateek Aggarwal prateek.aggarwal@ceew.in



Tarun Mehta tarun.mehta@ceew.in



Chanmeet Singh Syal <a href="mailto:chanmeet.singh@ceew.in">chanmeet.singh@ceew.in</a>



Vaibhav Pratap Singh vaibhav.singh@ceew.in

Copyright © 2022 Council on Energy, Environment and Water (CEEW).

Open access. Some rights reserved. This work is licenced under the Creative Commons Attribution Noncommercial 4.0. International (CC BY-NC 4.0) licence. To view the full licence, visit: www. creativecommons.org licences/by-nc/4.0/legal code.

Suggested citation:

Aggarwal, Prateek, Tarun Mehta, Chanmeet Singh Syal, and Vaibhav Pratap Singh. 2022. *Approach for the regulatory treatment of the UDAY debt takeover*. New Delhi: Council on Energy, Environment and Water (CEEW).

Disclaimer:

The views expressed in this study is that of the author. They do not necessarily reflect the views and policies of the Council on Energy, Environment and Water (CEEW).

**Cover images:** 

Front and back: iStock

Peer reviewers

Rajasekhar Devagupta, Fellow, Centre for Social and Economic Progress; Manish Kumar Chaudhari, former Regulatory Officer, Centre Electricity Regulatory Commission; Somit Dasgupta, Senior visiting fellow, ICRIER and former Member (Economic and Commercial) Central Electricity Authority; Mohua Mukherjee, Senior Research Fellow, Oxford Institute for Energy Studies; Sreekumar N, Member, Prayas Energy group; Rajiv Goyal, Senior Consultant, former VP, Noida Power Company Limited; Shalu Agrawal, Senior Programme Lead, CEEW; and Karthik Ganesan, Fellow and Director, Research Coordination, CEEW.

**Publication team:** 

Alina Sen (CEEW); Kartikeya Jain (CEEW); The Clean Copy; MADRE Designs.

**Acknowledgement:** 

We would like to thank our reviewers (within and outside CEEW). We would also like to express our gratitude towards officials of REC ltd for providing crucial comments. Finally, we would also like to extent our thanks to CEEW's Outreach team for helping us with the report's design and publication.

**Organisation:** 

The Council on Energy, Environment and Water (CEEW) is one of Asia's leading not-for-profit policy research institutions. The Council uses data, integrated analysis, and strategic outreach to explain — and change — the use, reuse, and misuse of resources. It prides itself on the independence of its high-quality research, develops partnerships with public and private institutions, and engages with the wider public.



